

Forward-Looking Statements



This document may contain forward-looking statements regarding the business, results of operations, financial condition and earnings outlook of AIXTRON. These statements may be identified by words such as "may", "will", "expect", "anticipate", "contemplate", "intend", "plan", "believe", "continue" and "estimate" and variations of such words or similar expressions. These forward-looking statements are based on the current assessments, expectations and assumptions of the executive board of AIXTRON, of which many are beyond control of AIXTRON, based on information available at the date hereof and subject to risks and uncertainties. You should not place undue reliance on these forward-looking statements. Should these risks or uncertainties materialize or should underlying expectations not occur or assumptions prove incorrect, actual results, performance or achievements of AIXTRON may materially vary from those described explicitly or implicitly in the relevant forward-looking statement. This could result from a variety of factors, such as those discussed by AIXTRON in public reports and statements, including but not limited those reported in the chapter "Risk Report". AIXTRON undertakes no obligation to revise or update any forward-looking statements as a result of new information, future events or otherwise, unless expressly required to do so by law.

Due to rounding, numbers presented throughout this report may not add up precisely to the totals indicated and percentages may not precisely reflect the absolute figures for the same reason.

Our registered trademarks: AIXACT®, AIXTRON®, Close Coupled Showerhead®, EXP®, EPISON®, Gas Foil Rotation®, Optacap™, OVPD®, Planetary Reactor®, PVPD®, STExS®, TriJet®

AIXTRON – Q2/2023 Highlights





Q2/2023: Strong Order Momentum Continuing

- Strong order intake in Q2/2023 up by 17% yoy to EUR 178m
- Equipment order backlog up by 31% yoy to EUR 412m
- SiC & GaN Power Electronics biggest demand drivers



Q2/2023: Strong Quarterly Performance – Revenues and Profits increased significantly

- Revenues up 69% yoy to 174m
- Gross Profit up 94% yoy
- EBIT and Net Profit more than doubled yoy



FY/2023 Growth Guidance Raised¹

- Order Intake: EUR 620m 700m (from EUR 600m 680m)
- Revenues: EUR 600m 660m (from EUR 580m 640m)
- Gross Margin: ~45% (unchanged)
- EBIT Margin: 25% 27% (unchanged)

Consolidated Income Statement¹



(EUR million)	H1/2023	H1/2022	+/- (%)	Q2/2023	Q2/2022	+/- (%)
Revenues	250.7	191.1	31%	173.5	102.5	69%
Cost of sales	146.1	117.3	25%	100.0	64.7	55%
Gross profit	104.6	73.7	42%	73.5	37.8	94%
Gross margin	42%	39%	3рр	42%	37%	5рр
Selling expenses	6.7	5.1	31%	3.6	2.5	44%
General & admin expenses	16.5	13.8	20%	8.5	7.0	21%
R&D	39.0	27.3	43%	19.8	13.2	50%
Net other operating income	(5.6)	(3.9)	44%	(3.0)	(2.1)	43%
EBIT	48.1	31.4	53%	44.6	17.2	159%
EBIT margin	19%	16%	3рр	26%	17%	9рр
Net profit	43.9	31.1	41%	40.4	17.3	134%

Consolidated Balance Sheet¹



(EUR million)	30.06.23	31.03.23	31.12.22
Property, plant & equipment and leased assets	102.3	99.1	99.0
Goodwill	72.5	72.4	72.5
Other intangible assets	3.1	3.3	3.3
Others	36.2	34.9	35.0
Non-current assets	214.2	209.7	209.7
Inventories	332.8	295.0	223.6
Trade receivables	115.2	62.5	119.7
Others	29.3	31.7	24.5
Cash & cash deposits & investments	210.4	327.5	325.2
Current assets	687.7	716.8	692.9
Equity	674.7	667.7	663.3
Non-current liabilities	7.8	8.5	10.0
Trade payables	45.8	50.8	46.1
Contract liabilities for advance payment	139.3	162.3	141.2
Others	34.3	37.2	41.9
Current liabilities	219.4	250.3	229.3
Balance sheet total	901.9	926.4	902.6

Consolidated Statement of Cash Flows^{1,2}



(EUR million)	H1/2023	H1/2022	Q2/2023	Q2/2022
Net result	43.9	31.1	40.4	17.4
Adjust for:				
Non-cash items	5.3	4.3	2.1	1.6
Changes in Working Capital	(119.7)	1.0	(118.8)	(9.8)
Cash flow from operating activities	(70.5)	36.4	(76.3)	9.2
Capital expenditures/disposals	(9.6)	(8.9)	(5.7)	(4.1)
Free cash flow	(80.1)	27.5	(82.0)	5.1
FX effects/other	(1.3)	1.1	(0.7)	0.6
Cash & cash deposits & investments	210.4	346.2	210.4	346.2

¹ Rounded figures; may not add up

² Presentation of 2022 cash flow changed to include effects from valuation of investment funds in cash flow from operating activities

AIXTRON - FY/2023 Growth Guidance Upgraded

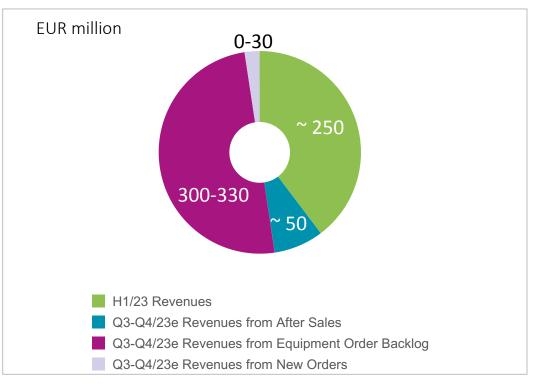


EUR million

FY/2023 Guidance¹

EUR 620m – 700m (from EUR 600m – 680m)
EUR 600m – 660m (from EUR 580m – 640m)
Around 45% (unchanged)
25% – 27% (unchanged)

Revenue Guidance FY/2023



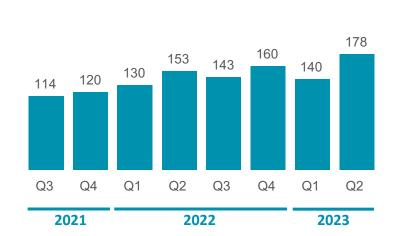
24 Months Business Development



EUR million

Order Intake

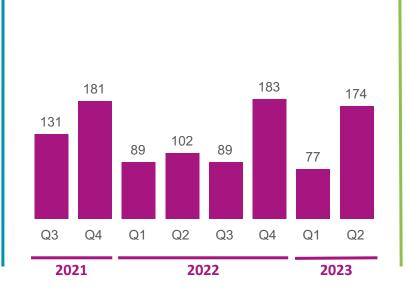
(incl. equipment & after sales)¹



Revenues

(incl. equipment & after sales)²

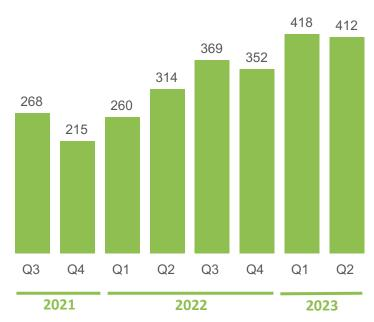




Order Backlog

(equipment only)¹

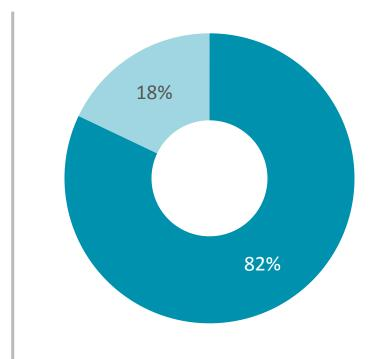


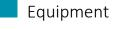


¹ USD order intake and backlog were recorded at the prevailing budget rate (2021: \$1.25/€; 2022: \$1.20/€; 2023: \$1.15/€)
2 USD revenues were converted at the actual period average FX rate (2021: \$1.19/€; Q3/2022: \$1.02/€; Q4/2022: \$1,00/€; Q1/2022: \$1.07/€; Q2/2023: \$1.09/€)



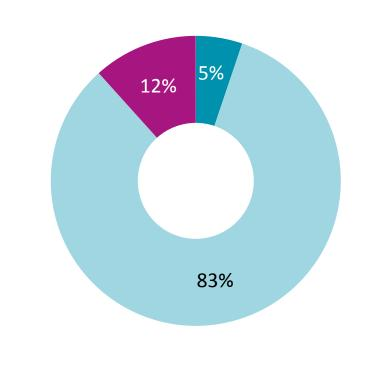






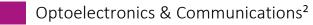


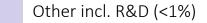
End Application (equipment only)



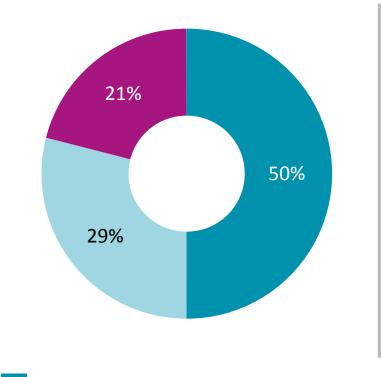
LED inkl. Micro LED







Regional Split









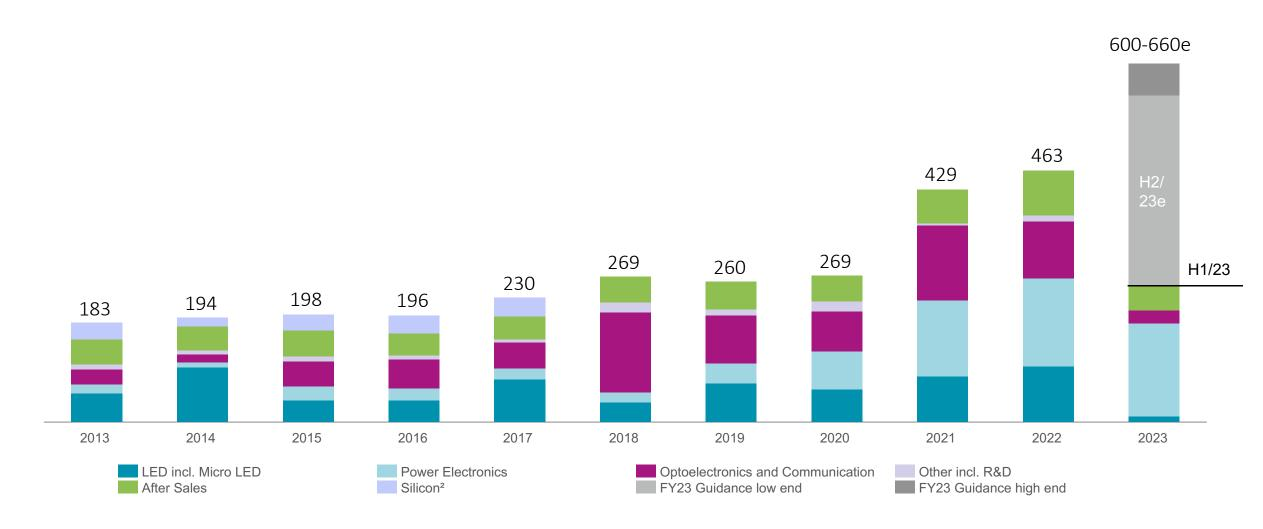
I Rounded figures; may not add u

² includes applications in Consumer Optoelectronics, Solar and Telecom/Datacom

Annual Total Revenues by Application (including After Sales)



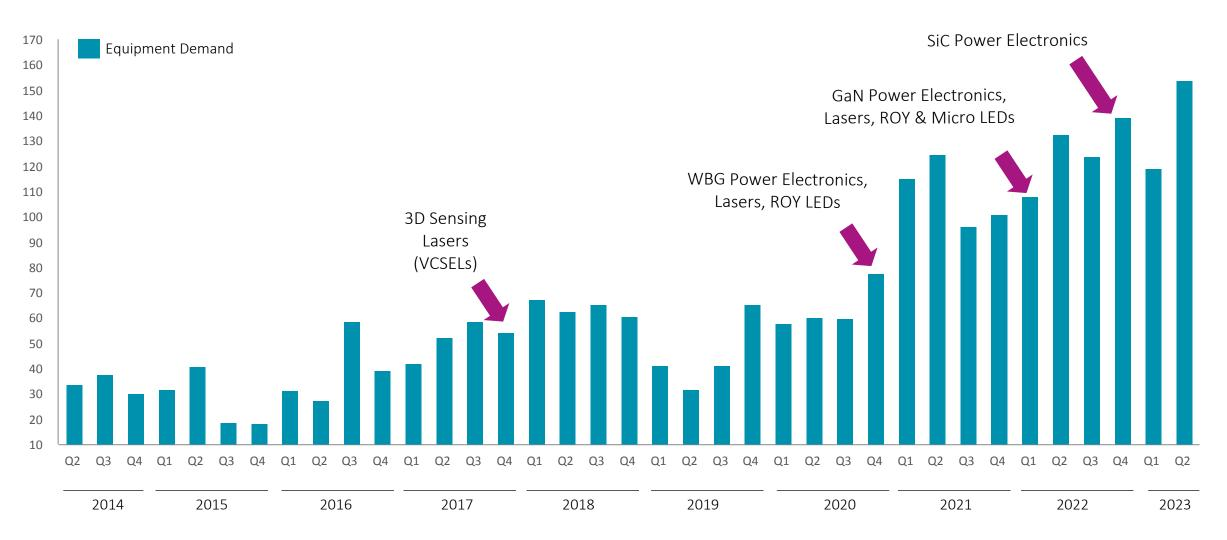
EUR million



Demand Drivers on Order Intake per Quarter (Equipment Only)

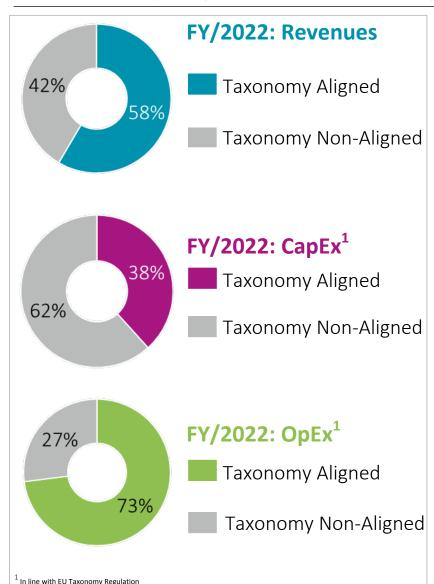


EUR million



EU Taxonomy Alignment & ESG-Ratings





EU Taxonomy Aligned Technologies

- Wide Band Gap (WBG) Power
 Semiconductors based on:
 - Gallium Nitride (GaN) and
 - Silicon Carbide (SiC)

Key technologies for energy-efficient Power Electronics

Micro LEDs:

For the next generation of displays

Laser Diodes for Data Communication:

Key technology for the digitalization of our world

Photovoltaics based on Compound Semiconductors:

For high-tech applications (e.g., space applications)

Quantum Technologies:

For neuromorphic computing and quantum sensing


ESG-Ratings

- CDP:
 - 2022: B
 - 2021: B
 - 2020: D
- MSCI:
 - 2023: AA
 - 2022: AA
 - 2021: A
 - 2020: BBB
- Sustainalytics:
 - 2023: 19.6 Low risk
 - 2022: 19.2 Low risk
- ISS Oekom:
 - 2023: C-
 - 2022: C-



AIXTRON - a leading global supplier of Deposition Equipment for the Compound Semiconductor Industry











AIXTRON

GaN Power & RF

(e.g., Fast Charging, IT Power Supply, 5G, Wireless Communication)



Lasers (VCSEL/EEL)

(e.g., Optical Datacom, Machine Vision, 3D Sensing, LiDAR)

MOCVD Core Technology

SiC Power

Power Management

(e.g., Electric Vehicles, Charging Stations, Infrastructure, Renewable Energies)



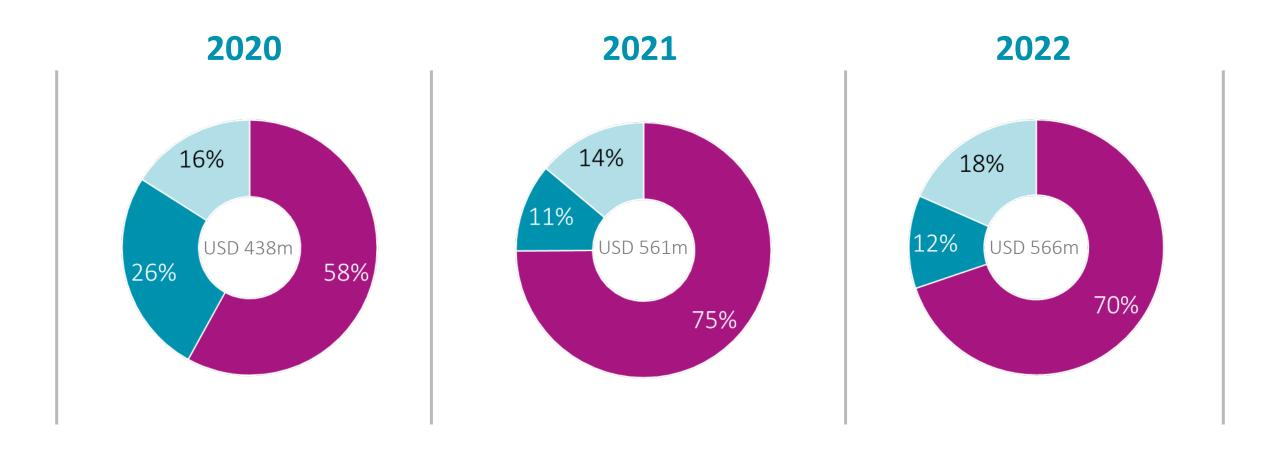


Micro LEDs and Specialty LEDs

(e.g., Micro LEDs, Mini- and Fine Pitch-LEDs for Displays, Horticulture, Purification)

AIXTRON - Market Position in MOCVD Deposition Equipment





Veeco AMEC

AIXTRON

AIXTRON Competitive Landscape



		USA	Europe	China/Taiwan	Korea	Japan
Opto	GaAs/InP Lasers ROY (Micro) LED	Veeco		Hermes Epitek		TAIYO NIPPON SANSO The Gas Professionals
	GaN (Micro) LED	Veeco		TOPEC Hermes Epitek		TAIYO NIPPON SANSO The Gas Professionals
Power	GaN Power	Veeco		PAMEC		TAIYO NIPPON SANSO The Gas Professionals NUFLERE
	SiC Power		L PE	ØJSG NASURA RASE TECH SICENTURY		TEL TOKYO ELECTRON

Four Year View on Consolidated Income Statement¹



(EUR million)	FY/22	FY/21	FY/20	FY/19
Revenues	463.2	429.0	269.2	259.6
Cost of sales	267.9	247.5	161.0	150.9
Gross profit	195.3	181.5	108.3	108.7
Gross margin	42%	42%	40%	42%
Selling expenses	11.2	10.0	9.7	9.9
General & admin expenses	29.2	25.4	18.0	16.5
R&D	57.7	56.8	58.4	55.0
Net other operating income	(7.6)	(9.7)	(12.6)	(11.6)
EBIT	104.7	99.0	34.8	39.0
EBIT margin	23%	23%	13%	15%
Net result	100.5	94.8	34.5	32.5

Four Year View on Consolidated Balance Sheet¹



(EUR million)	31.12.2022	31.12.2021	31.12.2020	31.12.2019
Property, plant & equipment	99.0	74.0	63.5	64.5
Goodwill	72.5	72.3	71	72.4
Other intangible assets	3.3	2.2	2.9	2.4
Others ²	34.9	25.4	74.9	11.7
Non-current assets	209.7	174.0	212.2	151.0
Inventories	223.6	120.6	79.1	79.0
Trade receivables	119.7	81.0	41.3	29.2
Others	24.5	12.6	8.1	5.4
Cash & Cash Deposits & Investments	325.2	352.5	249.7	298.3
Current Assets	692.9	566.7	378.2	412.0
Equity	663.3	592.2	496.4	464.1
Non-current liabilities	10.0	8.5	6.6	4.5
Trade payables	46.1	19.6	10.8	19.4
Contract liabilities for advance payment	141.2	77.0	50.8	51.1
Others	41.9	43.4	25.8	23.9
Current liabilities	229.3	140.1	87.5	94.3
Balance Sheet total	902.6	740.7	590.4	563.0

Four Year View on Consolidated Statement of Cash Flows¹



(EUR million)	FY/22	FY/21	FY/20	FY/19
Net Result	100.5	94.8	34.5	32.5
Adjust for:				
Non-Cash Items	5.7	5.7	8.0	13.1
Changes in Working Capital	(69.1)	(34.2)	(19.2)	(2.8)
Cash Flow from Operating Activities ²	37.1	66.4	23.3	42.8
Capital Expenditures/Disposals	(29.5)	(17.4)	(9.3)	(7.7)
Free Cash Flow	7.7	48.7	14.0	35.1
FX Effects/Other	(0.4)	3.2	(2.0)	(0.1)
Cash & cash deposits & investments	325.2	352.5	309.7	298.3

¹ Rounded figures; may not add up

² Excludes changes in financial assets

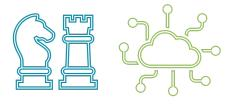




ahead of competition

33 Gallium Ga Nitrogen 69,72 14,01 69,72 74,92 49 15 P In Phosphorus Indium Silicon Carbon 114,82 28,09

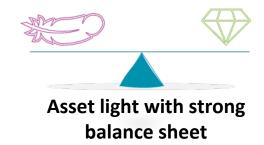
Power - Speed - Light *Enabled by AIXTRON



Diversified industry portfolio addressing multiple megatrends



Market leading position in almost every market





Taxonomy aligned business model



Our Financial Reporting Dates:

26 Oct

Q3/23 Results, Conference Call

Conferences & Roadshows:

24 Aug
29-30 Aug
31 Aug
05 Sep
06 Sep
15 Sep
18-19 Sep
20 Sep

HIT by Montega, Hamburg
Jefferies Semi IT Summit, Chicago
db Tech Conference, Dana Point
ODDO TMT Conference, Frankfurt
dbAccess TMT Conference, London
Citi Growth Conference, London
Berenberg & GS Conference, Munich
Baader Investment Conference, Munich

For further information please contact:

Guido Pickert	Christian Rottler
Head of IR	Senior IR
+49 (2407) 9030-444	+49(2407) 9030-6153
g.pickert@aixtron.com	c.rottler@aixtron.com

AIXTRON SE

Investor Relations & Corporate Communications Dornkaulstr. 2 52134 Herzogenrath Germany

E-Mail: invest@aixtron.com

For Dial-in Data, please refer to our website: www.aixtron.com/en/investors/events/conference-calls



AIXTRON

Our technology. Your future.

AIXTRON SE

Dornkaulstr. 2 52134 Herzogenrath, Germany

Phone +49 (2407) 9030-0 Fax +49 (2407) 9030-40 E-Mail info@aixtron.com