AIXTRON Investor Presentation



First Half 2020 Results (July 23, 2020)



DISCLAIMER 2

Forward-Looking Statements

This document may contain forward-looking statements regarding the business, results of operations, financial condition and earnings outlook of AIXTRON. These statements may be identified by words such as "may", "will", "expect", "anticipate", "contemplate", "intend", "plan", "believe", "continue" and "estimate" and variations of such words or similar expressions. These forward-looking statements are based on the current assessments, expectations and assumptions of the executive board of AIXTRON, of which many are beyond control of AIXTRON, based on information available at the date hereof and subject to risks and uncertainties. You should not place undue reliance on these forward-looking statements. Should these risks or uncertainties materialize, or should underlying expectations not occur or assumptions prove incorrect, actual results, performance or achievements of AIXTRON may materially vary from those described explicitly or implicitly in the relevant forward-looking statement. This could result from a variety of factors, such as those discussed by AIXTRON in public reports and statements, including but not limited those reported in the chapter "Risk Report". AIXTRON undertakes no obligation to revise or update any forward-looking statements as a result of new information, future events or otherwise, unless expressly required to do so by law. This document is an English language translation of a document in German language. In case of discrepancies, the German language document shall prevail and shall be the valid version.

Due to rounding, numbers presented throughout this report may not add up precisely to the totals indicated and percentages may not precisely reflect the absolute figures for the same reason.

Our registered trademarks: AIXACT®, AIXTRON®, APEVA®; Atomic Level SolutionS®, Close Coupled Showerhead®, CRIUS®, EXP®, EPISON®, Gas Foil Rotation®, Optacap™, OVPD®, Planetary Reactor®, PVPD®, STExS®, TriJet®



AIXTRON – Q2/2020 Highlights

✓ Solid Order Intake Continued

Driven by high level of demand for power electronics and datacom laser-applications

✓ Revenues and Results as planned

- Revenues up q-on-q; Revenues expected to accelerate during H2
- Only moderate impact on commissioning due to local COVID-19 related restrictions

✓ 2020 Guidance* Confirmed

H1/20 Results in line with full year planning

✓ Renewal of MOCVD Product Portfolio on Track

- SiC-Tool Qualification making progress
- Next Generation MOCVD tools for Micro LEDs, Lasers, GaN Power Electronics in advanced stage of development

✓ Liquidity and Equity Ratio remain at high levels



Consolidated Income Statement*

* Rounded figures; may not add up

(€ million)	H1/20	H1/19	+/- %	Q2/20	Q1/20	+/- %
Revenues	97.0	132.0	-27	56.0	41.0	37
Cost of Sales	59.5	79.4	-25	33.2	26.4	26
Gross profit	37.5	52.6	-29	22.9	14.6	57
%	39	40	-1 pp	41	36	5 pp
Selling expenses	5.4	4.7	16	2.8	2.7	4
General & admin expenses	9.3	8.1	15	4.6	4.8	-5
R&D	28.6	25.3	13	14.2	14.4	-1
Net other operating income	(8.1)	(4.6)	75	(1.9)	(6.2)	-69
EBIT	2.2	19.1	-88	3.3	-1.1	n.m.
%	2	14	-12 pp	6	-3	9 pp
Net result	2.5	15.8	-84	3.3	-0.8	n.m.
%	3	12	-9 pp	6	-2	8 pp



Balance Sheet*

* Rounded figures; may not add up

(€million)	30/06/20	31/12/19	30/06/19
Property, plant & equipment	66.6	64.5	64.6
Goodwill	71.7	72.4	71.7
Other intangible assets	2.8	2.4	2.3
Others	11.8	11.7	12.4
Non-current assets	152.9	151.0	151.0
Inventories	91.2	79.0	81.8
Trade receivables	23.8	29.2	28.0
Others	13.3	5.4	7.4
Cash & Cash Deposits	288.6	298.3	258.9
Current assets	416.9	412.0	376.1
Equity	465.1	464.1	446.3
Non-current liabilities	4.2	4.5	4.7
Trade payables	17.8	19.4	11.2
Advance payments from customers	61.1	51.1	38.9
Others	21.5	23.9	26.0
Current liabilities	100.5	94.3	76.1
Balance Sheet total	569.8	563.0	527.1



Consolidated Statement of Cash Flows*

* Rounded figures; may not add up

(€ million)	H1/20	H1/19	Q2/20	Q1/20
Net Result	2.5	15.8	3.3	(8.0)
Adjust for				
Non-Cash Items	2.9	6.3	3.0	(0.1)
Changes in Working Capital	(8.6)	(20.3)	(14.2)	5.6
Cash Flow from Operating Activities	(3.2)	1.8	(7.9)	4.7
Capital Expenditures/Disposals	(5.2)	(6.6)	(3.4)	(1.7)
Free Cash Flow	(8.4)	(4.8)	(11.3)	3.0
FX Effects	(1.1)	0.1	(0.7)	(0.4)
Cash & Deposits	288.6	258.9	288.6	300.8

2019 figures reflect the changed presentation of cash flow in the 2019 Annual Report



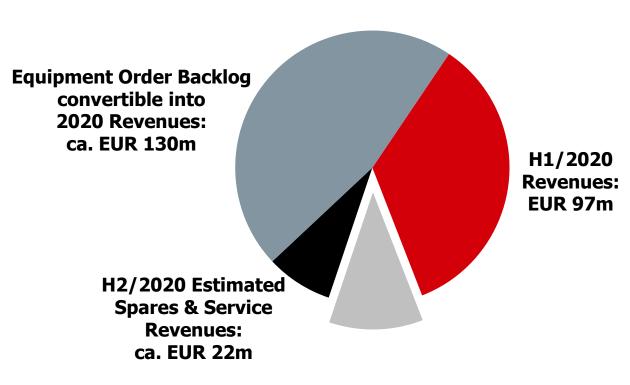
AIXTRON – 2020 Guidance*: Reconfirmed

2020 Guidance* confirmed,

taking H1 Results, the current order situation and the current environment into account:

- Total Order Intake between EUR 260 ~ 300 million
- Revenues between EUR 260 ~ 300 million
- Gross Margin of around 40%
- EBIT between 10% and 15% of Revenues

2020 Guidance*



Equipment Order Intake convertible into 2020 Revenues: EUR 11 ~ 51m



^{*} At 1.20 USD/EUR budget rate for the remainder of the year; please refer to "Expected Results of Operations and Financial Position" in the AIXTRON 2019 Annual Report for further information

Financial Calendar & Contact Data

October 29, 2020
 9M/2020 Results, Conference Call

February 2021 FY/2020 Results, Conference Call

April 2021 Q1/2021 Results, Conference Call

May 2021 Annual General Meeting, Aachen, Germany

• July 2021 1H/2021 Results, Conference Call

For further information please contact:

Investor Relations & Corporate Communications

AIXTRON SE

Dornkaulstr. 2

52134 Herzogenrath, Germany

E-Mail: invest@aixtron.com

IR Team Headquarters

Phone: +49 (2407) 9030-6153

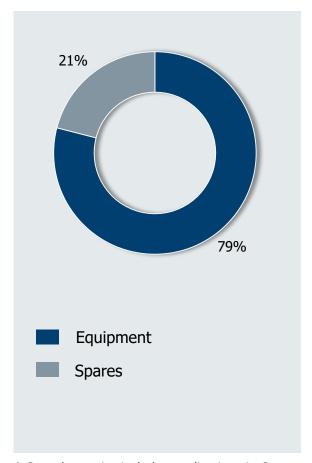


AIXTRON – Our technology. Your future.

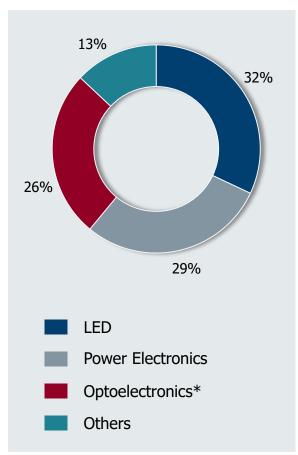


Revenue Analysis*

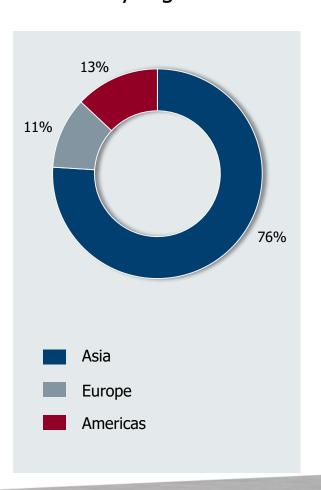
H1/2020: by equipment & spares



H1/2020: by end application (equipment only)



H1/2020: by region





 $[\]hbox{* Optoelectronics includes applications in Consumer Optoelectronics, Telecom/Datacom and Solar}\\$

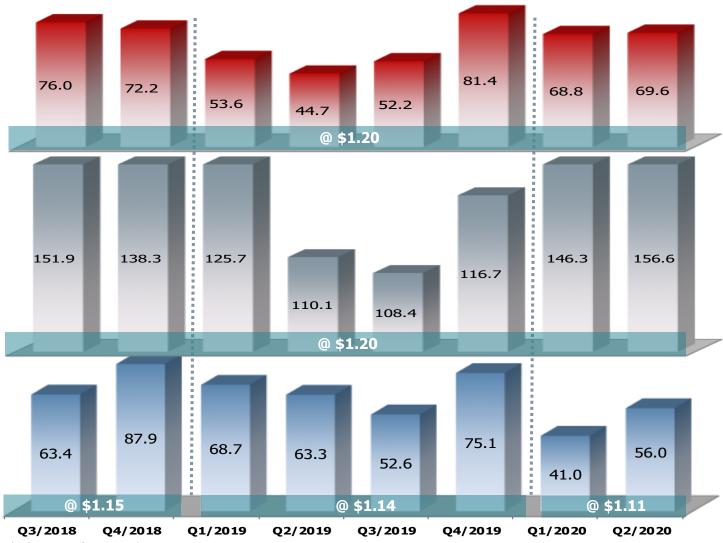
24 - Month Business Development

(€ million)

Order Intake (incl. equipment, service, spare parts)

Order Backlog (equipment only)

Revenues (incl. equipment, service, spare parts)



USD order intake and backlog were recorded at the prevailing budget rate of USD 1.20/EUR $\,$

USD revenues were converted at the actual period average FX rate (H2/2018: \$1.15/€; 2019: \$1.14/€; H1/2020: \$1.11/€)

