# **AIXTRON** Investor Presentation



Full Year 2020 Results (February 25, 2021)

AIXTRON Investor Relations, February 2021



DISCLAIMER 2

## **Forward-Looking Statements**

This document may contain forward-looking statements regarding the business, results of operations, financial condition and earnings outlook of AIXTRON. These statements may be identified by words such as "may", "will", "expect", "anticipate", "contemplate", "intend", "plan", "believe", "continue" and "estimate" and variations of such words or similar expressions. These forward-looking statements are based on the current assessments, expectations and assumptions of the executive board of AIXTRON, of which many are beyond control of AIXTRON, based on information available at the date hereof and subject to risks and uncertainties. You should not place undue reliance on these forward-looking statements. Should these risks or uncertainties materialize, or should underlying expectations not occur or assumptions prove incorrect, actual results, performance or achievements of AIXTRON may materially vary from those described explicitly or implicitly in the relevant forward-looking statement. This could result from a variety of factors, such as those discussed by AIXTRON in public reports and statements, including but not limited those reported in the chapter "Risk Report". AIXTRON undertakes no obligation to revise or update any forward-looking statements as a result of new information, future events or otherwise, unless expressly required to do so by law. This document is an English language translation of a document in German language. In case of discrepancies, the German language document shall prevail and shall be the valid version.

Due to rounding, numbers presented throughout this report may not add up precisely to the totals indicated and percentages may not precisely reflect the absolute figures for the same reason.

Our registered trademarks: AIXACT®, AIXTRON®, APEVA®; Atomic Level SolutionS®, Close Coupled Showerhead®, CRIUS®, EXP®, EPISON®, Gas Foil Rotation®, Optacap™, OVPD®, Planetary Reactor®, PVPD®, STExS®, TriJet®



**HIGHLIGHTS** 

## AIXTRON – Q4 and FY/2020 Highlights

### ✓ Strong Order Intake Continued with 92m Euros in Q4

Driven by high level of demand for laser-applications and power electronics

#### √ Revenues and Results as expected

- Q4/20 Revenues almost 70% higher q-on-q
- EBIT and net result tripled q-on-q

#### √ Full Year 2020 Guidance – fully met

- Revenues at mid-point of 260m 280m Euro range: 269 Million Euros ✓
- Orders at high-end of 270m 300m Euro range: 301 Million Euros ✓
- Gross Margin spot-on at 40% and EBIT Margin at mid-point of 10% 15% range: 13% ✓

#### ✓ Dividend Proposal

- Executive and Supervisory Boards propose a Dividend of 11 Euro Cents per Share
- AGM on May 19, 2021 to approve



## **Consolidated Income Statement\***

\* Rounded figures; may not add up

(€ million)	FY/20	FY/19	+/- %	Q4/20	Q3/20	+/- %
Revenues	269.2	259.6	4	108.1	64.1	69
Cost of Sales	161.0	150.9	7	63.1	38.4	64
Gross profit	108.3	108.7	0	45.0	25.8	75
%	40	42	-2 pp	42	40	2 pp
Selling expenses	9.7	9.9	-2	2.4	1.9	26
General & admin expenses	18.0	16.5	9	4.2	4.4	-5
R&D	58.4	55.0	6	17.2	12.6	37
Net other operating income	(12.6)	(11.6)	9	(3.3)	(1.2)	175
EBIT	34.8	39.0	-11	24.5	8.2	199
%	13	<i>15</i>	-2 pp	23	13	10 pp
Net result	34.5	32.5	6	24.9	7.1	250
%	13	13	-	23	11	12 pp



## **Balance Sheet\***

\* Rounded figures; may not add up

(€ million)	31/12/20	31/12/19	30/09/20
Property, plant & equipment	63.5	64.5	66.9
Goodwill	71.0	72.4	71.2
Other intangible assets	2.9	2.4	2.7
Others	74.9	11.7	41.8
Non-current assets	212.2	151.0	182.7
Inventories	79.1	79.0	101.6
Trade receivables	41.3	29.2	19.0
Others	8.1	5.4	10.9
Cash, Cash deposits & Investments	249.7	298.3	262.8
Current assets	378.2	412.0	394.3
Equity	496.4	464.1	471.4
Non-current liabilities	6.6	4.5	4.8
Trade payables	10.8	19.4	14.7
Advance payments from customers	50.8	51.1	63.2
Others	25.8	23.9	22.9
Current liabilities	87.5	94.3	100.8
Balance Sheet total	590.4	563.0	577.0



## **Consolidated Statement of Cash Flows\***

\* Rounded figures; may not add up

(€ million)	FY/20	FY/19	Q4/20	Q3/20
Net Result	34.5	32.5	24.9	7.1
Adjust for				
Non-Cash Items	8.0	13.1	2.0	3.2
Changes in Working Capital	(19.2)	(2.8)	(8.5)	(2.2)
Cash Flow from Operating Activities**	23.3	42.8	18.4	8.1
Capital Expenditures/Disposals	(9.3)	(7.7)	(1.1)	(3.0)
Free Cash Flow	14.0	35.1	17.3	5.0
FX Effects	(2.0)	(0.1)	(0.2)	(0.7)
Cash, financial investments & deposits	309.7	298.3	309.7	292.8

2019 figures reflect the changed presentation of cash flow in the 2019 Annual Report



<sup>\*\*</sup>Excludes changes in financial assets

**OPERATIONS** 

## **Update on our Addressed Markets**

### ✓ Demand in Optoelectronics strengthening driven by Datacom

- Strong demand for Datacom Lasers due to 5G build out
- Consumer Opto Laser demand to pick up again due to adoption of face recognition/Lidar

### ✓ Stronger Demand in LEDs driven by Display, Horticulture

- ROY LED Demand driven by Full Color Mini LED Display & Backlighting, Indoor Farming
- Micro LED Industry moving to preparation of pilot production

#### ✓ Growth in Power Electronics driven by Telecom, Consumer Electronics, IT

- Tipping point of adoption reached in GaN Power, Volume Ramp for chargers and servers / datacenters
- Stronger GaN/GaAs RF demand due to 5G build out
- Growing Customer acceptance of new SiC tool

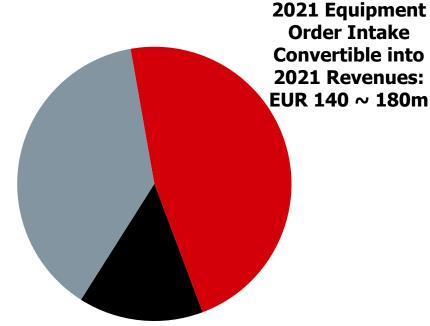


## AIXTRON 2021 Guidance\* - Strong Growth Expected

Based on current order situation, Management expects for 2021\*\*:

- Total Order Intake between EUR 340 ~ 380 million
- Revenues between EUR 320 ~ 360 million
- Gross Margin of ~40%
- **EBIT Margin** of  $\sim$ 16%

Equipment Order
Backlog convertible
into 2021 Revenues
as of January 1, 2021:
ca. EUR 130m



2021 Estimated Revenues from After Sales: ca. EUR 50m



<sup>\*</sup> Based on 1.25 USD/EUR Budget Rate; for more information please refer to the AIXTRON 2020 Annual Report, "Expected Results of Operations and Financial Position"

<sup>\*\*</sup> Assuming that the COVID-19 pandemic will continue not to have a significant impact on the business

#### **Financial Calendar & Contact Data**

April 29, 2021 Q1/2021 Results, Conference Call

May 19, 2021 Virtual Annual General Meeting

July 29, 2021 H1/2021 Results, Conference Call

November 04, 2021 9M/2021 Results, Conference Call

February 24, 2022
 FY 2021 Results, Conference Call

#### For further information please contact:

#### **Investor Relations**

Phone: +49 (2407) 9030-6153

**AIXTRON SE** 

Investor Relations & Corporate Communications

Dornkaulstr. 2

52134 Herzogenrath

Germany

E-Mail: <a href="mailto:invest@aixtron.com">invest@aixtron.com</a>

#### **Public Relations**

Phone: +49 (2407) 9030-3665

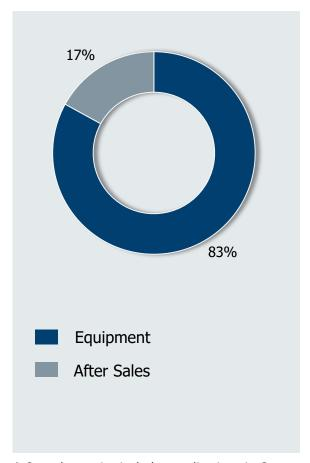


# AIXTRON – Our technology. Your future.

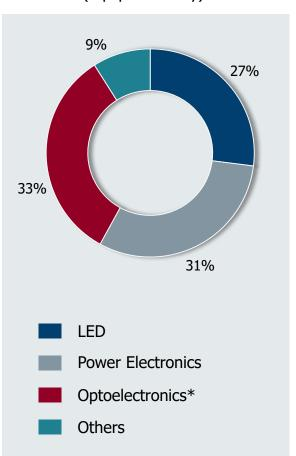


## **Revenue Analysis\***

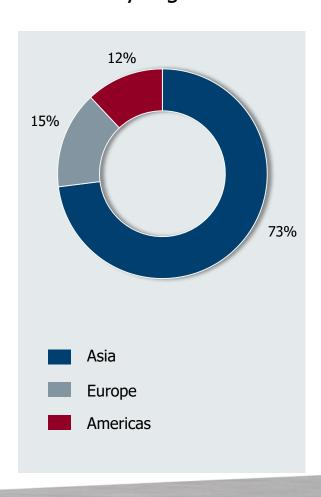
FY 2020: by equipment & after sales



FY 2020: by end application (equipment only)



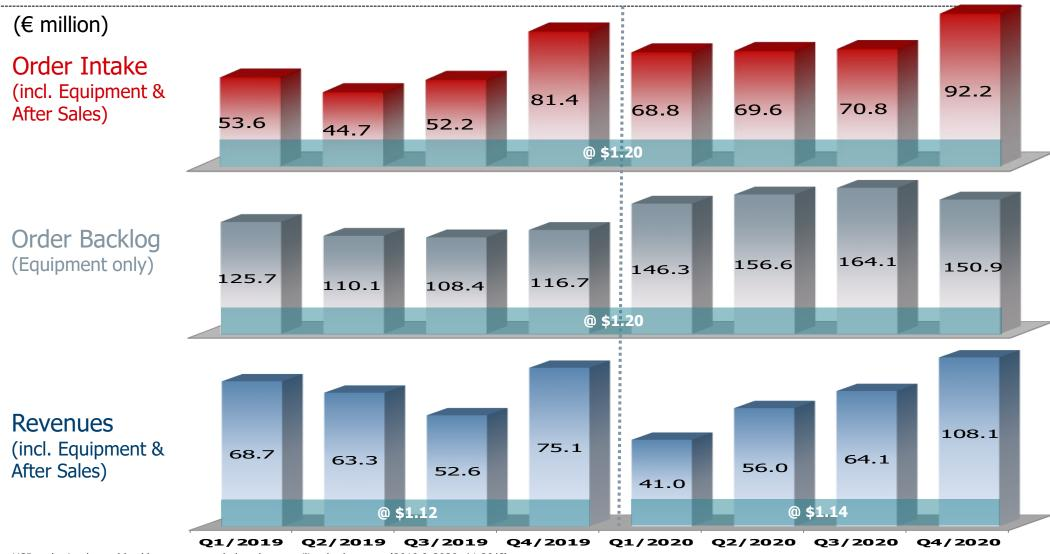
FY 2020: by region





 $<sup>\</sup>hbox{* Optoelectronics includes applications in Consumer Optoelectronics, Telecom/Datacom\ and\ Solar}\\$ 

## **24 - Month Business Development (Q1/2019 – Q4/2020)**



USD order intake and backlog were recorded at the prevailing budget rate (2019 & 2020: \$1.20/€) USD revenues were converted at the actual period average FX rate (2019: \$1.12/€; 2020: \$1.14/€)

