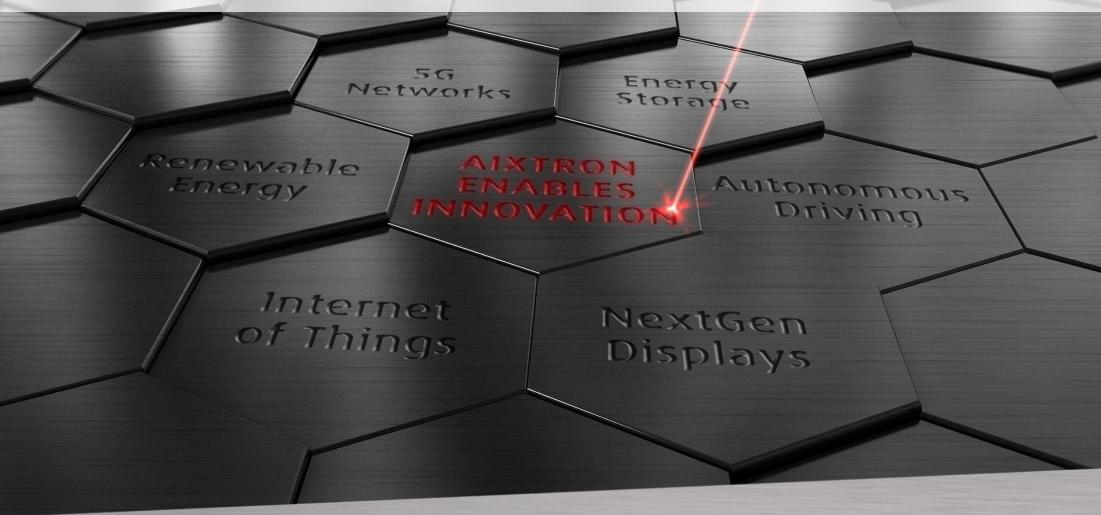
AIXTRON Investor Presentation



IR Presentation – Q1/2019 (FSE: AIXA, ISIN DE000A0WMPJ6)

RIXTRON

Disclaimer 2

Forward-Looking Statements

This document may contain forward-looking statements regarding the business, results of operations, financial condition and earnings outlook of AIXTRON. These statements may be identified by words such as "may", "will", "expect", "anticipate", "contemplate", "intend", "plan", "believe", "continue" and "estimate" and variations of such words or similar expressions. These forward-looking statements are based on the current assessments, expectations and assumptions of the executive board of AIXTRON, of which many are beyond control of AIXTRON, based on information available at the date hereof and subject to risks and uncertainties. You should not place undue reliance on these forward-looking statements. Should these risks or uncertainties materialize, or should underlying expectations not occur or assumptions prove incorrect, actual results, performance or achievements of AIXTRON may materially vary from those described explicitly or implicitly in the relevant forward-looking statement. This could result from a variety of factors, such as those discussed by AIXTRON in public reports and statements, including but not limited those reported in the chapter "Risk Report". AIXTRON undertakes no obligation to revise or update any forward-looking statements as a result of new information, future events or otherwise, unless expressly required to do so by law. This document is an English language translation of a document in German language. In case of discrepancies, the German language document shall prevail and shall be the valid version.

Due to rounding, numbers presented throughout this report may not add up precisely to the totals indicated and percentages may not precisely reflect the absolute figures for the same reason.

Our registered trademarks: AIXACT[®], AIXTRON[®], APEVA[®]; Atomic Level SolutionS[®], Close Coupled Showerhead[®], CRIUS[®], EXP[®], EPISON[®], Gas Foil Rotation[®], Optacap[™], OVPD[®], Planetary Reactor[®], PVPD[®], STExS[®], TriJet[®]



ABOUT AIXTRON

Our Vision

Technology. Materials. Performance.

Technology.

We are the **recognized technology leader** in complex material deposition.

Materials.

We **enable our customers** to
successfully shape the
markets of the future,
exploiting the potential
offered by **new materials**.


Performance.

We deliver the performance driving economic success through our expertise, our employees and the quality of our products.



ABOUT AIXTRON

Who we are



- Headquarters based near Aachen, Germany
- Worldwide presence in 7 countries
- R&D and production facilities in Germany and UK
- ~ 700 employees

- Company founded in 1983, >35 years of experience
- Technology leader in deposition systems
- Around 3,500 deposition systems sold worldwide



ABOUT AIXTRON

Global Presence





Power Management

Technology Portfolio for Complex Material Deposition

OLED: OVPD®/PVPD®





Carbon – PECVD

NANO: Innovation Pool



Lasers (VCSEL/EEL)

(e.g. 3D Sensing; Consumer Electronics; Telecom/Datacom)



GaN Power | GaN RF

(e.g. Wireless Charging; 5G, Fast Charging, Power Supply)



Specialty LEDs

(e.g. Fine Pitch-, MiniLED-, MicroLED-Displays; Horticulture; Purification)



SiC Power

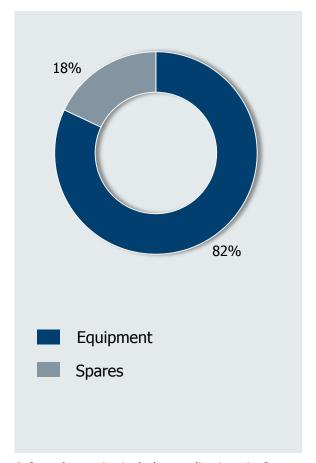
(e.g. Electric Vehicles, Charging Stations, Infrastructure)

MOCVD Core Technology

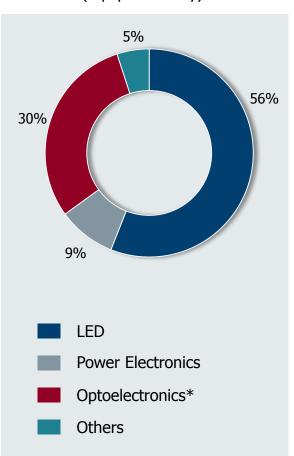


Revenue Analysis*

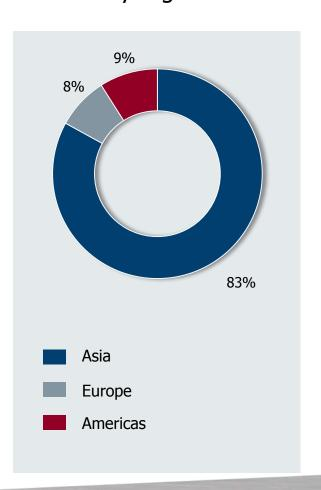
Q1/2019: by equipment & spares



Q1/2019: by end application (equipment only)



Q1/2019: by region





 $[\]hbox{* Optoelectronics includes applications in Consumer Optoelectronics, Telecom/Datacom\ and\ Solar}\\$

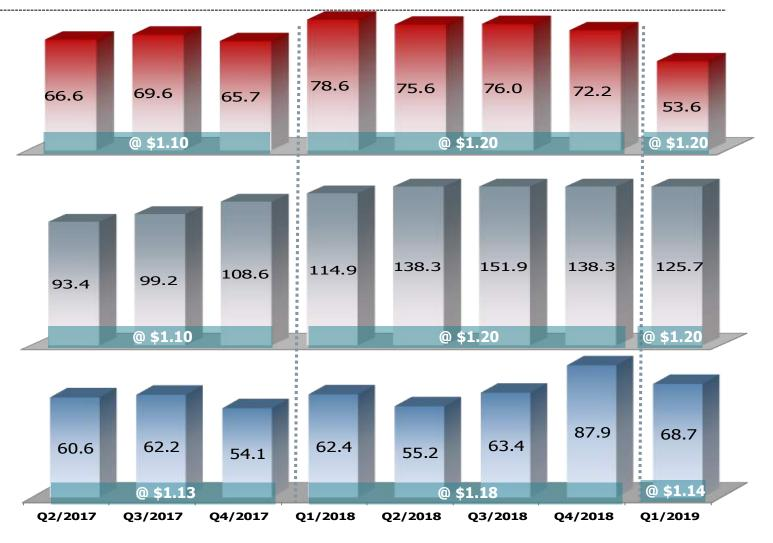
24 - Month Business Development

(€ million)

Order Intake (incl. equipment, service, spare parts)

Order Backlog (equipment only)

Revenues (incl. equipment, service, spare parts)



USD order intake and backlog were recorded at the prevailing budget rate (2017: \$1.10€ 2018: \$1.20/€; 2019: \$1.20/€) USD revenues were converted at the actual period average FX rate (2017: \$1.13€; 2018: \$1.18/€; 2019: \$1.14/€)



Consolidated Income Statement*

(€ million)	Q1/19	Q1/18	+/- %	Q1/19	Q4/18	+/- %
Revenues	68.7	62.4	10	68.7	87.9	-22
Cost of sales	42.0	35.6	18	42.0	48.5	-13
Gross profit	26.7	26.8	-	26.7	39.4	-32
%	39	43	-4рр	39	45	-6рр
Selling expenses	2.3	2.3	-	2.3	2.7	-15
General & admin expenses	3.8	4.3	-12	3.8	5.0	-24
R&D	12.8	13.7	-7	12.8	12.2	5
Net other operating income	-1.9	-1.4	36	-1.9	-1.3	46
EBIT	9.7	7.9	23	9.7	20.8	-53
%	14	13	1рр	12	24	-12pp
Net result	8.5	12.3	-31	8.5	18.2	-53
%	12	20	<i>-8pp</i>	12	21	<i>-9pp</i>



Balance Sheet*

	2.122.122		2.122.12
(€ million)	31/03/19	31/12/18	31/03/18
Property, plant & equipment	66.3	63.1	63.8
Goodwill	72.2	71.6	71.1
Other intangible assets	2.4	2.1	1.6
Others	13.5	13.3	9.1
Non-current assets	154.4	150.1	145.7
Inventories	80.2	73.5	46.2
Trade receivables	34.8	40.1	30.0
Others	15.5	11.5	7.5
Cash & Cash Deposits	247.9	263.7	223.2
Current Assets	378.4	388.8	306.9
Equity	441.2	429.7	380.7
Non-current liabilities	4.9	1.8	1.5
Trade payables	15.5	27.8	14.3
Contract liabilities for advance payments	45.2	53.3	28.5
Others	25.8	26.3	27.5
Current liabilities	86.6	107.4	70.3
Balance Sheet total	532.7	538.9	452.6



Consolidated Statement of Cash Flows*

(€ million)	Q1/19	Q1/18	Q1/19	Q4/18
Net Result	8.5	12.3	8.5	18.2
Adjust for			0.0	
Non Cash Items	2.4	-3.0	2.4	1.8
Changes in Working Capital	-22.8	-30.4	-22.8	-12.4
Cash Flow from Operating Activities	-11.9	-21.1	-11.9	7.6
Capital Expenditures/Disposals	-5.6	-1.2	-5.6	-1.8
Free Cash Flow	-17.5	-22.3	-17.5	5.8
Cash Flow from Financing	-	-	-	10.4**
FX Effects	1.7	-1.0	1.7	2.2
Cash & Deposits	247.9	223.2	247.9	263.7

^{** €10.4}m shares issued in APEVA

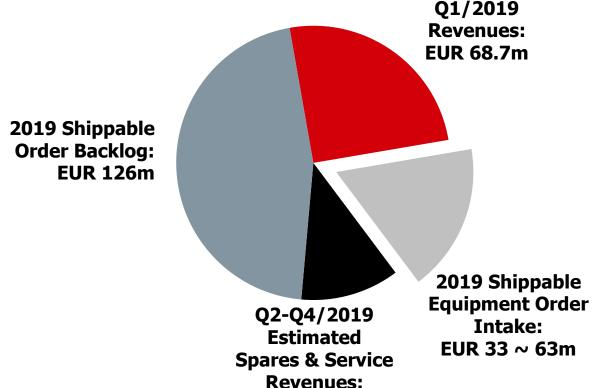


AIXTRON – 2019 Guidance*: Confirmed

2019 Guidance* confirmed taking Q1 Results, the current order situation and customer reticence into account:

- Total Order Intake between EUR 220 ~ 260 million
- Revenues between EUR 260 ~ 290 million
- Gross Margin of 35% to 40%
- EBIT between 8% and 13% of Revenues
- Free Cash Flow between EUR 15 ~ 25 million





ca. EUR 32m

 At 1.20 USD/EUR Budget Rate for the remainder of the year; please refer to "Expected Results of Operations and Financial Position" in the AIXTRON 2018 Annual Report for further information



FUTURE MARKETS

Market Prospects

Short- to Mid-Term

- Increasing adoption of compound semiconductor-based lasers for 3D sensor systems in mobile devices as well as sensors for infrastructure applications.
- Further increasing demand for lasers for ultra-fast optical data transmission of large volumes, such as for video streaming and Internet-of-Things (IoT) applications.
- Increasing use of LEDs and specialty LEDs (esp. red-orange-yellow, UV or IR) in displays and other applications.
- Increasing use of wide-band gap GaN- or SiC-based components for energy-efficient communication and power management in autos, consumer electronics and mobile devices.
- Progress in the development of OLED displays that require an efficient deposition technology.

Long-Term

- Development of new applications based on wide-band gap materials such as high-frequency chips or system-on-chip architectures with integrated power management.
- Increased use of compound semiconductor-based sensors for autonomous driving.
- Increased development activities for high performance solar cells made of compound semi-conductors.
- Development of new materials with the help of carbon nanostructures (carbon nanotubes, -wires and graphene).
- Development of alternative LED applications, such as visual-light communication technology or micro LED displays.



AIXTRON INVESTOR PRESENTATION 14

Our technology. YOUR FUTURE.



AIXTRON MOCVD – Planetary Reactor®: Tool-of-Record

- ✓ Individual Wafer Rotation = Best Material Uniformity
- ✓ Individual wafer temperature adjustment = Wafer Level Control/Optimization
- ✓ Highest Epi / Product Yield = Lowest Production Cost

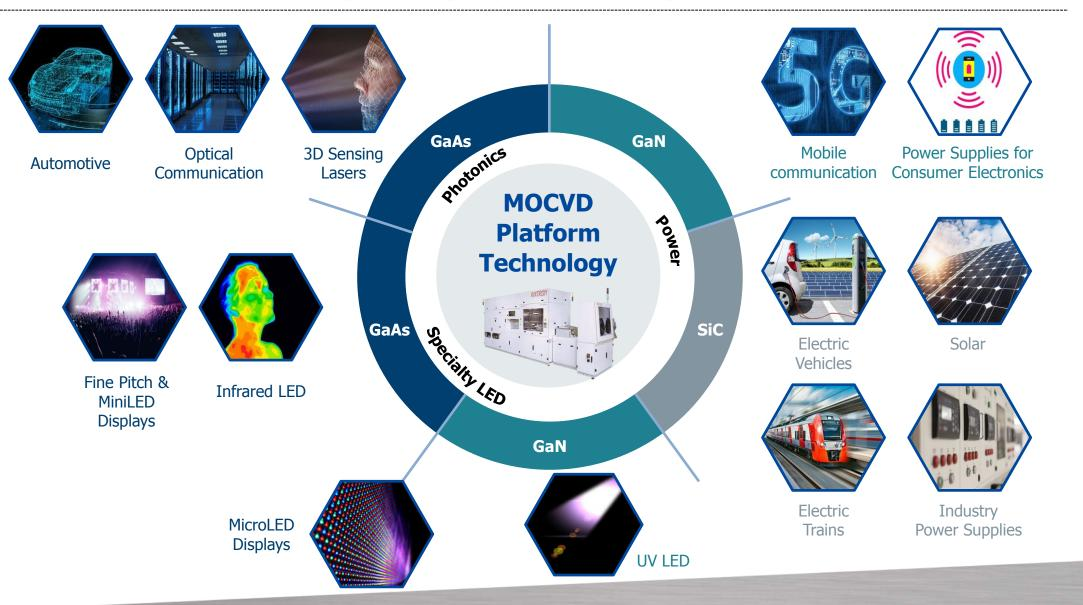








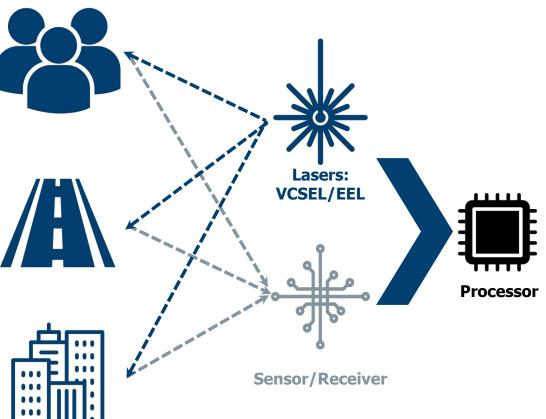
AIXTRON – Enabling Emerging Global Mega Trends





Devices: VCSEL/EEL – Internet of Things Creates New Opportunities

3D Sensing Functionality





Facial Recognition



Autonomous Driving



Tailor-made clothing/shoes



Interior Design



Mapping



Industry 4.0

Devices: GaN/SiC Power Electronics – Superior Performance



Smaller

Energy Saving

Less Heat



Lower **System Cost**







EV-charging



Data Centers



Renewable Energy





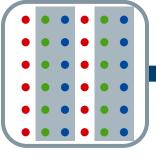
Fast Charging



Devices: ROY LEDs for RGB* Displays; UV LEDs for Niche Markets

Source: LEDinside, Yole Développement











Initial

Introduction

Soon



Under

Stadium Outdoor Display

(Pixel Pitch ≥10mm) (Chip size: ≥ 200μm)

Fine Pitch Indoor Display

(Pixel Pitch ≤2.5mm) (Chip size: ≥ 200µm)

MiniLED for Consumer Electronics

(Chip size: $\leq 200 \mu m$)

MicroLED for Consumer Electronics

(Chip size: $\leq 50 \mu m$)





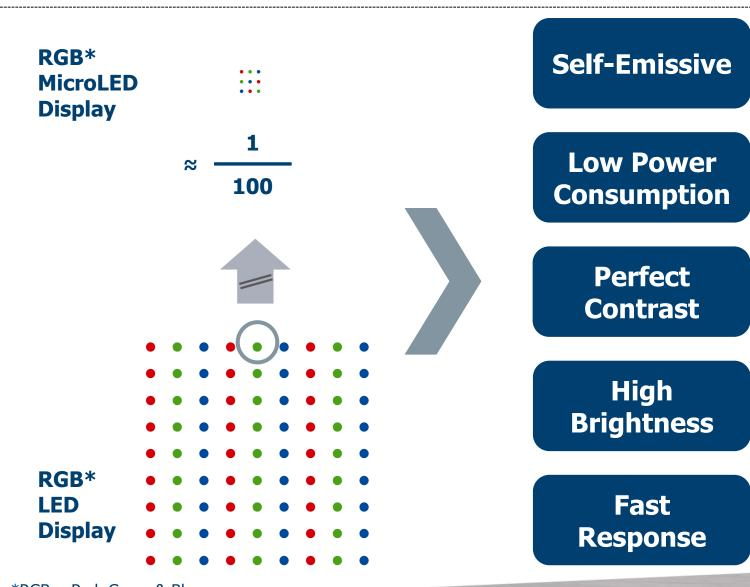






Air Purifier

Devices: MiniLED & MicroLED – The Perfect Future Display Technology






Wearables



AR/VR

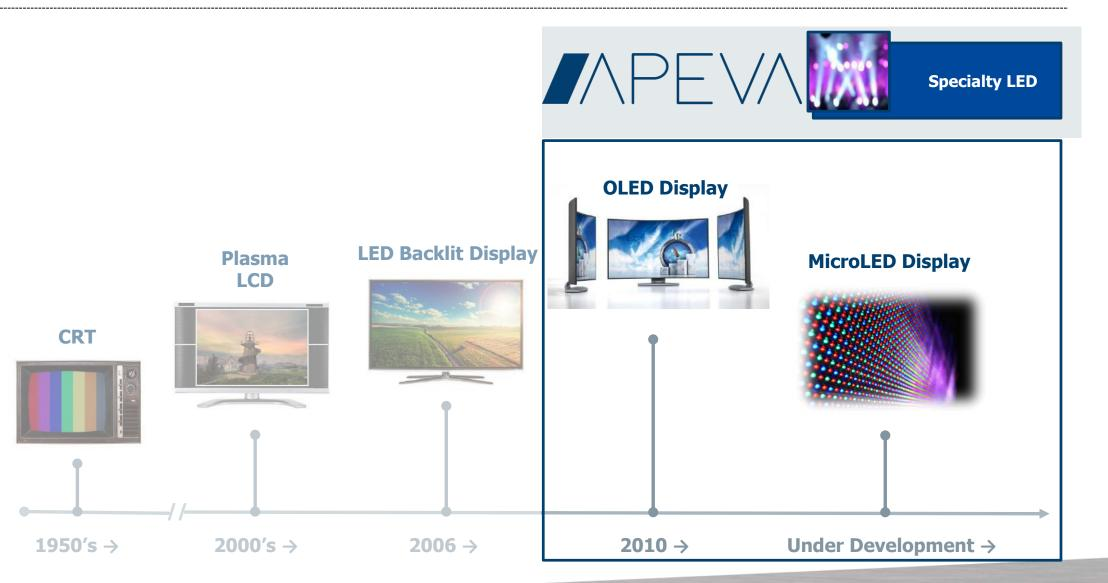


Signage



Smartphones/Tablets/TVs

AIXTRON – Instrumental in Evolving Display Technologies








APEVA: Complete OLED Deposition System Provider

OVPD Deposition Line*











- Fully Automated OLED **Deposition Lines and Fab** Integration as a Complete System Provider
- Innovative Deposition Technology with
 - Higher Efficiency of OLED **Material Deposition**
 - Mixing and Doping of Materials via Multiple Material Deposition in One Chamber
 - Maintaining the Delicate **Organic Material Properties** improving Lifetime





Organic Electronics – OVPD® – APEVA

Source: DisplaySearch, AIXTRON **OLED manufacturing process** Cleaning Cleaning **Glass cutting ITO deposition Organic material Bonding** deposition Coating **Etching Cathode deposition Aging Stripping Encapsulation Final test** (Thin film; TFE) **Test and repair** Front-end **Front-end Back-end Cell process equipment Module process equipment Array process equipment In Qualification**

Carbon Nanomaterials – PECVD

Graphene and Carbon Nanotube Deposition Systems

- Proprietary thermal and plasma enhanced chemical vapor deposition technology
- Excellent uniformity and reproducibility with fast turnaround cycle times
- BM platform: BM R&D (2-inch), BM Pro (4-inch and 6-inch), BM GB (4-inch glovebox), BM HT (high temperature, 1,700C), BM300T (300mm)
- Graphene and carbon nanotube films for electronics, energy storage, thermal management, sensors and flexible/transparent applications

Product features

- Fast response heater and turnaround
- Thermal CVD
- Substrate and top heating
- Closed loop infrared wafer temperature control
- Plasma enhanced CVD with frequency control
- Flexible processing for different applications
- Low cost of ownership
- Easy maintenance and cleaning
- User management features and growth library

Material Properties



AIXTRON Technology



Enabling Applications



Graphene (2D) and Carbon nanotube (1D)

Unique combination of high electrical/ thermal conductivity, mobility, flexibility and transparency



Serving R&D market today
AIXTRON BM Pro



Production ready for tomorrow AIXTRON BM Pro 300



Low to Medium Voltages

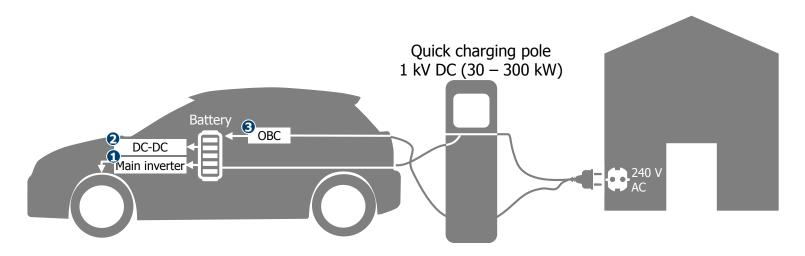
Overview: GaN/SiC as Wide Band Gap (WBG) Power Electronics

Consumer Electronics & IT Automotive Industrial Energy Power Management Power Switching 30V 600V 1.2 kV ≥2kV • UPS Infotainment · General automotive Electronic appliances Power Grid / Smart meter / appliances Industrial machines Computing • GPS electronic HEV/EV Solar / Wind inverters Building · Wireless charging · Connected car · Mining, oil, gas Charging station Solar / Wind power Power supplies · Autonomous driving DC distribution power generation • PFC • EMI/EMC • Inverter / motor drives • Shipping/Rail Converter storage Adaptive cruise control • UPS Radar test applications GaN / SiC SiC GaN

Medium to High Voltages



SiC in Automotive: Main Inverter as the Major Market Opportunity



Higher efficiency =

- ✓ Battery size reduction
- ✓ Cost savings
- ✓ Range extension

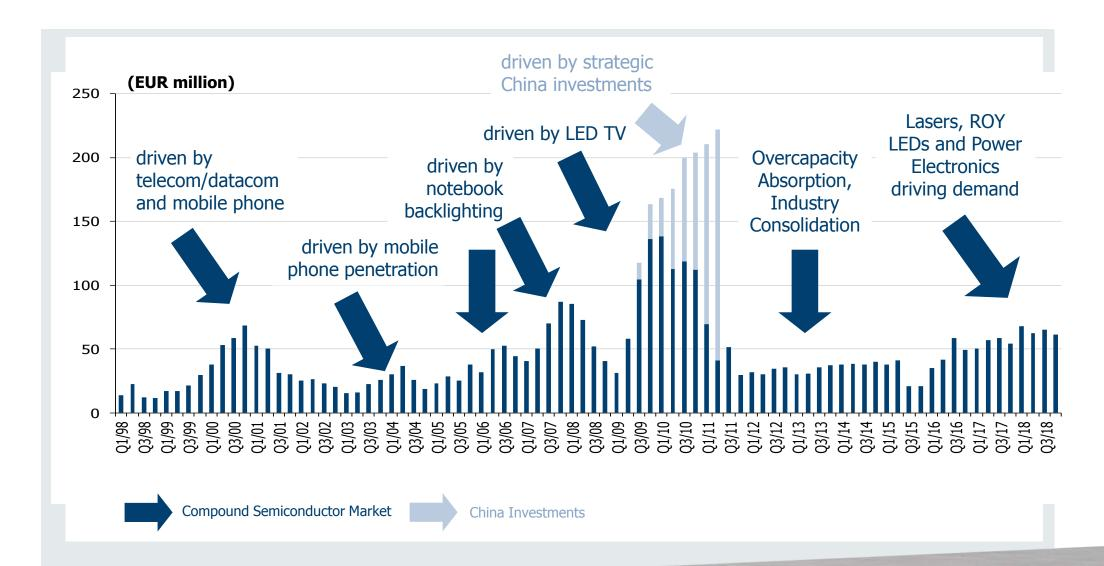
Component	Power (kW)	Fraction 6" wafer*	Comment
Main inverter	20 ~ 150	0.1 ~ 0.5	Brings energy from battery to the electric motor
DC-DC Converter	1 ~ 3	<0.01	Brings energy from battery for car electronics
On Board Charger (OBC)	5 ~ 30	0.01	Brings 240 V AC energy from wall plug to battery
(Quick) Charging Pole	30 ~ 300	0.1 ~ 1	Brings 1–3 kV DC energy directly from grid to battery

^{*} Back-of-the-envelope order-of-magnitude estimates



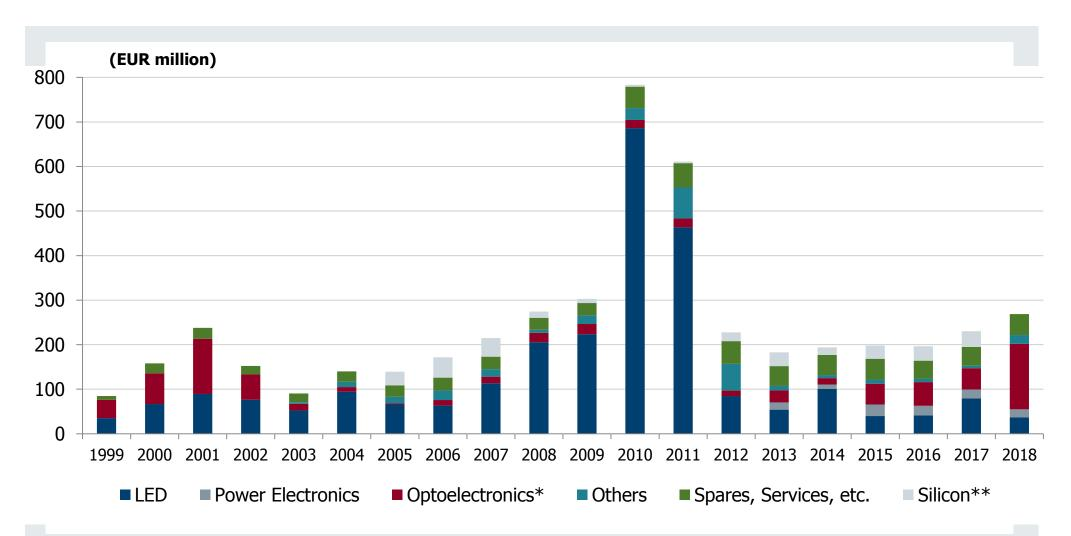
OPERATIONS

Equipment Order Intake per Quarter





Annual Total Revenues by Application (including spares)



^{*} Optoelectronics includes applications in Consumer Optoelectronics, Telecom/Datacom and Solar



28

^{**} Silicon: ALD/CVD product line sold in 2017

AIXTRON INVESTOR PRESENTATION 29

Our technology. YOUR FUTURE.



AIXTRON Competitive Landscape

		USA	Europe	China	Korea	Japan
Opto	GaAs/InP Optoelectronics, ROY LED	Veeco				TAIYO NIPPON SANSO The Gas Professionals
	GaN LED	Veeco		PAMEC TOPEC		TAIYO NIPPON SANSO The Gas Professionals
Power	GaN Power	Veeco				TAIYO NIPPON SANSO The Gas Professionals
	SiC Power		L PE			TOKYO ELECTRON NUFLARE
OLED		APPLIED MATERIALS:			WONIK IPS SFA AP Systems AP Systems	CATION CANON TOKKI CORPORATION



Consolidated Income Statement*

(€ million)	2018	2017	2016
Revenues	268.8	230.4	196.5
Cost of sales	151.2	156.4	140.2
Gross profit	117.6	74.0	56.3
%	44%	32 %	29 %
Selling expenses	9.4	10.2	13.8
General & admin expenses	18.4	17.1	17.1
R&D	52.2	68.8	53.9
Net other operating income	3.8	27.0	7.2
EBIT	41.5	4.9	-21.4
%	15%	2%	-11%
Net result	45.9	6.5	-24.0
%	17%	3%	-12%



Balance Sheet*

31/12/18	31/12/17	31/12/16
63.1	64.3	74.2
71.6	71.2	74.6
2.1	1.8	5.4
13.3	4.0	2.4
150.1	141.3	156.5
73.5	43.0	54.2
40.1	19.3	60.2
11.5	5.0	5.3
263.7	246.5	160.1
388.8	313.8	279.7
429.7	368.9	369.7
1.8	2.0	4.2
27.8	14.3	14.6
53.3	30.3	26.1
26.3	39.7	21.6
107.4	84.2	62.3
538.9	455.1	436.2
	63.1 71.6 2.1 13.3 150.1 73.5 40.1 11.5 263.7 388.8 429.7 1.8 27.8 53.3 26.3 107.4	63.1 64.3 71.6 71.2 2.1 1.8 13.3 4.0 150.1 141.3 73.5 43.0 40.1 19.3 11.5 5.0 263.7 246.5 388.8 313.8 429.7 368.9 1.8 2.0 27.8 14.3 53.3 30.3 26.3 39.7 107.4 84.2



Consolidated Statement of Cash Flows*

(€ million)	2018	2017	2016
Cash Flow from operating activities	13.0	70.1	-37.7
Cash Flow from investing activities	-16.1	40.7	43.4
Cash Flow from financing activities	10.4	1.2	0.3
Exchange rate changes	2.4	-5.5	-2.3
Net change in Cash & Cash Equivalents	9.7	106.5	3.7
Cash & Cash Equivalents (beginning of period)	226.5	120.0	116.3
Cash & Cash Equivalents (end of period)	236.2	226.5	120.0
Change in Cash deposits	7.5	-19.5	-52.8
Free Cash Flow**	4.4	91.4	-42.9
Capex	9.2	9.7	5.3



^{**)} Operating CF, CapEx and Capital Divestments

Financial Calendar & Contact Data

•	May 15, 2019	Annual General Meeting, Aachen/Germany
---	--------------	--

- July 25, 2019 H1/2019 Results, Conference Call
- October 24, 2019 9M/2019 Results, Conference Call
- February 2020 FY/2019 Results, Conference Call

For further information please contact:

Investor Relations & Corporate Communications

AIXTRON SE • Dornkaulstr. 2 • 52134 Herzogenrath, Germany • E-Mail: invest@aixtron.com

IR Team Headquarters

Phone: +49 (2407) 9030-6153



Technology. Materials. Performance.

